are nps

MaxPac II

Three Phase, 2-Leg SCR Power Pak

- · 120-600 VAC @ 100-650 Amp
- Automatic 50/60HZ Line Sensing

User Adjustable Firing Modes Include:

- On/Off Control Inputs: 120VAC, 240VAC, 5-32 VDC Dry Contact Closure
- Proportional Zero Cross or DOT Firing Power Control

Inputs:

4-20mA, 0-5 VDC, 1-5 VDC, 0-10 VDC

Remote Manual Adjust, Remote Auto Manual Switch

- Flexible I/O Power Wiring
- · Built-In Power Distribution
- Shorted SCR Detection (Option)
- Easy Customer Interface
- Remote Stop
- Electronically Protected with Temperature Warning and Shutdown System
- Compact Size and Construction
- Touch-Safe
- dv/dt Transient Voltage Protection
- MOV Protection
- Single or Three Cycle Resolution (Jumper selectable)

Applications

- · Resistive Heaters
- Electric Ovens
- Furnaces
- Kilns
- Environmental Chambers



Touch Safe Design Shown without cover

Open Design

ϵ





Description

The MaxPac Series is specifically designed for the OEM market. The plug-in options, flexible I/O power wiring, space saving footprint, optional lug kits, I2t fusing and universal approvals make it an excellent candidate for your product.

The MaxPac II is a Solid State, highly versatile power pak with optional plug-in Shorted SCR Detection Boards. Firing modes can be switched between On/Off and proportional Zero Cross or DOT Firing power control at any time based on process needs.

Chromalox's exclusive DOT (Demand Oriented Transfer) firing switches the fewest number of cycles to provide the most precise zero crossover control. At 50% output the unit's output alternates between three electrical cycles on and three cycles off. At 51% the output continues with three cycles on / three cycles off and gradually integrates three extra "on" cycle for the additional one percent. With the exception of phase angle firing, DOT firing is the most precise method of SCR control. DOT firing is preferred in many applications because phase angle firing creates unwanted RFI. DOT is excellent for applications where consistent heater/process temperature control is critical.

Mechanical Features

- · LED Indication of Firing
- Customer Control Connections are made on a Plug-In Screw Type Terminal Block
- Optional Remote Manual Adjust and Auto/ Manual Switch
- · Heatsink Mounted Temperature Sensor
- Built-In Power Distribution

Electrical Features

- PIV 1200V Min at 480 VAC PIV 1500V Min at 600 VAC
- Isolated Semiconductor Power Blocks are used on all Current Ratings up to 650 Amps

Safety Features

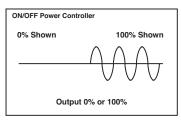
Personnel Safety


- Ground Potential Heat Sink up to 650 Amps
- SCR to Heat Sink Isolation up to 650 Amps
- Touch-Safe Option
- UL 508 Listed for units 650 Amps and under
- CE Approval for all units with line filters required.

Equipment/Process Safety

- Input to Output Isolation
- dv/dt Transient Voltage Protection
- · Optional I2t Fusing
- Remote Stop
- Optional Shorted SCR Detection

Wave Form Cycle Rate





CONTROLS

MaxPac II


Three Phase, 2-Leg SCR Power Pak (cont'd.)

Mounting Dimensions MaxPac II Open

	Width	Height	Depth	
Amps	W	Н	D	
100	9	9.75	10	
150	9	9.75	10	
200	9	9.75	10	
300	13	14.75	10	
400	16	14.75	11	
550	19	17.75	11	
650	19	17.75	11	

MaxPac II Closed

	Width	Height	Depth
Amps	W	Н	D
100	16	14.75	11.8
150	16	14.75	11.8
200	16	14.75	11.8
300	16	14.75	11.8
400	16	14.75	11.8
550	19	17.75	11.8
650	19	17.75	11.8



Ordering Information

Complete the model number using the matrix provided.

Model	SCR	Power	Paci
MOUGI	JUIL	IUWGI	т аы

5

MXPC II-

MXPC II 3 Phase SCR Power Pack

Code Control Configuration

Proportional Control, DOT Zero-Crossover Firing, Command Input Signals: 4-20mA, 0-5VDC, 1-5VDC (via Modbus RTU/485 only), 0-10VDC, Remote 0-1000 OHM Potentiometer w/Manual Override, Modbus RTU/RS485 Communications. RTD Heat Sink Temperature Sensor with Two Set-Points, Automatic Line Sensing 50/60HZ, Remote Permissive Shutdown Input, Form "C" Dry Contact Alarm Output, Staged Heating w/Digital Calibration Zero / Span Adjustments(4-8mA, 8-12mA,12-16mA,16-20mA(via Modbus RTU/RS485 only), LED Diagnostics: Command Input, Main/Trigger Boards Running, SCR Status per Phase, Diagnostic Kit via Modbus RTU/RS485: Highest Heat Sink Temperature, Last Heat Sink Temperature, Highest and Lowest Ambient Temperature, Line Frequency Monitoring, Third Party Certifications: UL, cUL, CE, DEMKO.

Certifications: UL, cUL, CE, DEMKO.				
Code	Current at 50	°C (122°F)		
01	100 Amp	Open Design		
02	100 Amp	Touch Safe Design		
03	150 Amp	OpenDesign		
04	150 Amp	Touch Safe Design		
05	200 Amp	OpenDesign		
06	200 Amp	Touch Safe Design		
07	300 Amp	OpenDesign		
80	300 Amp	Touch Safe Design		
09	400 Amp	OpenDesign		
10	400 Amp	Touch Safe Design		
11	550 Amp	OpenDesign		
12	550 Amp	Touch Safe Design		
13	650 Amp	OpenDesign		
14	650 Amp	Touch Safe Design		
03	(Continued o	on next page)		

Note: CE approval, for all units with line filters required.



SCR Power Pack

Model

(cont'd.)

MaxPac II

Three Phase, 2-Leg SCR Power Pak (cont'd.)

Ordering Information (cont'd.)

Complete the model number using the matrix provided.

Crimp Lug Chart					
Chromalox #	Panduit #	Conductor Size			
0135-10002	LCD8-14A-L	#8 AWG			
0135-10003	LCD6-14A-L	#6 AWG or #6 Weld			
0135-10004	LCD4-14A-L	#4 AWG or #4 Weld			
0135-10005	LCD2-56B-Q	#2 AWG			
0135-10006	LCD1-56C-E	#1 AWG or #2 Weld			
0135-10007	LCD1/0-12-X	#1/0 AWG or #1 Weld			
0135-10008	LCD2/0-12-X	#2/0 AWG or #1/0 Weld			
0135-10009	LCD3/0-12-X	#3/0 AWG or #2/0 Weld			
0135-10010	LCD4/0-12-X	#4/0 AWG or #3/0 Weld			
0135-10011	LCD250-12-X	250 MCM or #4/0 Weld			
0135-10012	LCD300-12-X	300 MCM			
0135-10013	LCD350-12-6	350 MCM			
0135-10014	LCD400-12-6	400 MCM			
0135-10015	LCD500-12-6	500 MCM			

MXPC II	3 Phas	se SCR Pow	e SCR Power Pack Line Voltage			
	Code	Line Vo				
	1 2	120 VA0 575/600	C - 480 VAC) VAC			
		Code	Instrument Power (100 Va Required)			
		1 2	120 VAC 50/60 Hz 230 VAC 50/60 HZ			
			Code		ssion Lug Kits (Open Design up to 300 Amps) Ranges See Crimp Lug Chart	
			L0 L1 L2	None (Select for all Touch Safe Design and for over 300 Amp Open Design)		
) Amp PAK (#2 - 4/0)/connection) Amp PAK (1/0 - 500mcm)/connection	
				Code	Fusing Option (1)	
				F00	None	
				For <500	VAC Applications, Select One	
				F01	100-150 Amp PAK (200 Amp Fuse) 200 Amp PAK (250 Amp Fuse)	
				F03	300 Amp PAK (400 Amp Fuse)	
				F04	400 Amp PAK (500 Amp Fuse)	
				F05 F06	550 Amp PAK (700 Amp Fuse) 650 Amp PAK (800 Amp Fuse)	
					00 VAC Applications, Select One (2)	
				F10 F11	100 Amp PAK (125 Amp Fuse) 150 Amp PAK (175 Amp Fuse)	
				F12	200 Amp PAK (173 Amp Fuse)	
				F13	300 Amp PAK (400 Amp Fuse)	
				F14	400 Amp PAK (500 Amp Fuse)	
				F15 F16	550 Amp PAK (700 Amp Fuse) 650 Amp PAK (800 Amp Fuse)	
1	- 1				/ · · · · · · · · · · · · · · · · ·	

- SCR Fusing is for semiconductor protection only, not wire protection.
- 2) Supplied Loose for Customer Mounting.

Note:

Storage Temperature 14°F to 158°F (-10°C to 70°C). CE application requires filters.

Chromalox Part Numbers

0005-60056 - Line filter, three phase, 440 VAC 0005-60057 - Line filter, 120-230 VAC

	Open D	Closed	Design	
Current Rating	Input Bus	Output Bus	Input Bus	Output Bus
100, 150, 200, 300	1 Crimp Lug / Phase	1 Crimp Lug / Phase	3 / Phase*	3 / Phase*
400	3 / Phase*	10 / Phase*	3 / Phase*	10 / Phase*
550, 650	4 / Phase*	12 / Phase*	4 / Phase*	12 / Phase*

F01

0 1

1

L1



Remote Manual Adjust/Auto Manual Switch

1K Ω Potentiometer

Typical Model Number

Pot with 0 - 100% dial and Local/ Remote Switch(2) Single Turn

^{*} Accepts up to this number of NEMA standard lugs (See Crimp Lug Chart)