CONTROLS

C4

Advanced Multi-Loop SCR Power Controller

- · DIN Rail or Panel Mount
- 30, 60, and 80KW Solid State Relays (Higher Amperages Possible With C4X)
- 4 Main Universal Inputs
- 4 Heat/Cool Independent PID Loops
- 4 Main Outputs Internally Wired to SSR
- 4 Configurable Output Options Including Relay, Logic, TRIAC, Continuous
- Current Transformers on Each Loop
- 2 Configurable Relay Alarm Output
- · 2 Digital Inputs
- Zero Cross Firing
- Load Connections in Single Phase, Dualphase, and Three Phase
- Standard ModBus RTU Communication
- 8 Optional Fieldbus Communications Including Modbus RTU, Modbus/TCP, Profibus, Profinet, Ethernet IP, DeviceNet, EtherCat, and CANopen Available
- Powerful C-PWR Configuration Software
- Optional Fuse Holder With Fast Acting Fuses For 30KW and 60KW models
- Compact Footprint
- UL, cUL, CE Marking









Description

The C4 Series Multiple Zone SCR Power Controller manages both single phase and 3-phase industrial healing load applications which require zero cross firing modes. Load options include up to 4 independently controlled single phase loads or two 3-phase/2-Leg load or one 3-phase/3-leg load (with or without an additional single phase load).

The controller features four universal main process inputs, two digital inputs, and two configurable alarm outputs as standard to accommodate a variety of process needs. When more flexibility is required, the C4 controller can be customized with four analog inputs, and up to four configurable outputs.

Despite the four independent zones, the C4 still boasts a compact footprint, with options for either DIN rail mounting or direct panel mount.

Communications

Modbus RTU/RS485 communications are outfitted by default, but with PLC's and integrated networks being commonplace, the C4 can host a number of additional fieldbus communications including Modbus TCP, Profibus, ProfiNet, Ethernet IP, DeviceNet, EtherCat, and CANopen. Each of these fieldbus cards can be installed at time of order or outfitted at a later date. This makes it extremely easy to adapt the C4 to any host network.

Complete Process Control Package

While the C4 includes diverse process control capability, it also features efficient thermal and electrical monitoring, allowing users to anticipate failures and malfunctions so corrective steps can be taken in a timely manner.

With each zone outfitted with an independent current transformer, full diagnostics can be

performed from loop break alarm, heater break, SSR short circuit, input opening or short circuit, and even over temperature alarm.

The C4 also features the powerful and detailed C-PWR configuration software, which allows you to run trends, save historical data and read or write device parameters quickly and easily. Configurations may be saved locally for later retrieval or sent across a network for cloning of other units. This significantly reduces mistakes and system setup time.



Applications

- Packaging
- Extrusion
- Thermoforming
- · Injection molding
- · Heat treatment
- Mold & dye heating/cooling
- HVAC
- · Chemical Processing
- · Textile production
- Multizone Furnaces

And many more...



C4

Advanced Multi-Loop SCR Power Controller (cont'd.)

C4-OP Local Programming Interface

The C4-OP local interface display is a great tool to use when remote programming or monitoring isn't enough. It is comprised of a Lexan membrane, IP65 display, including three 4-digit displays, and a 2-digit display. A total of 6 function keys allow navigation through the C4-OP software menus and adjustment of process parameters on the spot.

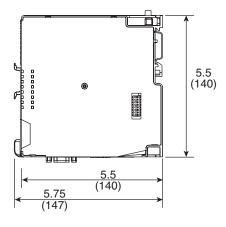


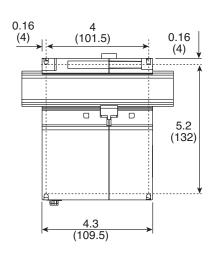
Its built-in memory gives users the ability to save complete configurations for up to ten C4 family devices, which can then be uploaded to a PC for seamless integration with the C-PWR software. The opposite is also true if users prefer to download C-PWR settings on to the C4-OP, making this controller an ideal addition for routine plant maintenance where local programming and monitoring is necessary.

With no external power requirements, the C4-OP is powered directly from the C4 host device and can either be DIN rail mounted, or installed directly on the front panel of the enclosure where permanent installations are required. With its minimal footprint, the C4-OP continues the compact trend of the C4 family.

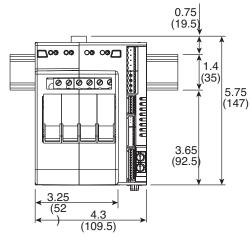
C4 Dimensions, In. (mm) 0.75 (19.6) 1.4 (35) (35) (35) (140)

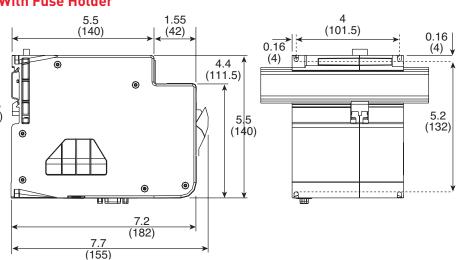
Without Fuse Holder





With Fuse Holder





C4

Advanced Multi-Loop SCR Power Controller (cont'd.)

Electrical Specifications

	Current (Amp)	Voltage (Vac)			Power	
Size	Max Per Channel	Range	Nominal	Working	Total	Single Channel
	40	24530	480	110	7.0	1.7
20 (4 × 164)				230	14.7	3.6
30 (4 x 16A)	16			400	25.6	6.4
				480	30.7	7.6
	30	24530	480	110	13.2	3.3
60 (4 × 204)				230	27.6	6.9
60 (4 x 30A)				400	48.0	12.0
				480	57.6	14.4
	40	24530	480	110	17.6	4.4
00 (4 × 404)				230	36.8	9.2
80 (4 x 40A)	40			400	64.0	16.0
				480	76.8	19.2

¹⁾ For amperages in excess of 40A, refer to C4X

Specifications

Specifications	
Power	
Thermocouple	J, K, R, S, T
RTD	3 Wire PT100
DC Linear	0 to 20mA, 4 to 20mA, 0 to 60mV, 12 to 60mV, 0 to 1V, 0.2 to 1V
Accuracy	Thermocouple ±0.2% of full range ±1 LSD. PT100 ±0.2% of full range, ±1LSD, Linear±0.2% of full range, ±1LSD
Sampling	120msec the four inputs
Impedance	>1M Ω resistive, except DC mA (50 Ω) and Thermoresistance (20 Ω)
Selectable Range	°C/°F
Digital Input	PNP, 24VDC, 8mA (isol. 3500V)
CT Input	50mAac, 50/60Hz, 10Ω
CT Sampling	60msec, 1% of full range ±1 LSD
Outputs 1-4	
Function	Default heating control. Outputs connected to solid state relay
Outputs 5-8	
Connector	J1
Relay	NO, max 3A, 250V/30VDC, $\cos \phi = 1$, resistive load
Logic	24Vdc, 35mA
Voltage	0 to 10V, 2 to 10V, max 25mA Short Circuit Protection
Current	0 to 20mA, 4 to 20mA, 500Ω max
Insulation	3500V
TRIAC	230V/4A AC51, 1A for four, 2A for two
Outputs 9-10	
Connector	J1
Relay	NO, max 5A, 30 Vdc, $\cos \phi = 1$,
Operating Conditions	
Protection	IP20
Work/Storage Temperature	32 - 122°F (0 - 50°C) / -4 - 158°F (-20 - 70°C)
Ambient Conditions	20-85% UR not condensing
Installation	DIN EN50022 RAIL / Panel Mount with Screws
Weight	Without Fuses = 1200g / With Fuses = 1600g

C4

Advanced Multi-Loop SCR Power Controller (cont'd.)

Ordering Information

To Order — Complete the Model Number using the Matrix provided.

			iplete the Model Number using the Mathx provided.							
Mod	el C4 S	CR P	R Power Controller							
C4										
			Current Per Loop @ 40°C (104°F) Ambient, continuous service (110 Vac to 480 Vac)³							
	164		16 Amps/Loop							
	304		Amps/							
	404	40	0 Amps/Loop							
			Code	Auxilia	ry Outp	uts				
			0	None						
			R	Relay						
			D	Logic						
			Α	Analog						
			T	Triac						
				Code	Auxilia	ary Input	S			
				2 4 Current Transformers			sformers			
				4	4 Curr	ent Trans	sformers plus 4 Linear Inputs ¹			
				1		Fusing				
					0	None				
					F	Fuse Ho	older & Extra rapid fuses ²			
						Code				
						00	None			
						MR	Modbus RTU (RS485)			
						ET	Modbus TCP/Ethernet			
						ER	Ethernet IP, Real Time ¹			
						PB	Profibus DP			
						PN	ProfiNET ¹			
						EC	EtherCAT ¹			
						CN	CANopen			
						DN	DeviceNet			
						EM	Euromap 66			
						1				
C4-	304	1	D	4-	F	00	Typical Model Number			

¹Not available with EC, PN & ER Fieldbus Codes.

Accessories

7.0000001100	
Description	PCN
Communication Cable, USB to RS485	309180
Connection Cable For Serial Modbus (RJ10)	307096
C4-OP Operator Terminal w/ Connection Cable (0.2m)	307117
C4-OP 24VDC 12W Stabilized Power Supply w/ Adapter	0081-10091



 $^{^{2}\}mbox{Not}$ available with 404 Current Code

³For higher amperages, refer to C4X